Geethanjali College of Pharmacy

Accredited by NAAC A+ Grade, NBA (B.Pharmacy)
Approved by AICTE, PCI New Delhi, Permanently Affiliated to JNTUH,
HI/BI of MSME, ISO 9001:2015 Certified,
Recognized by DSIR-SIRO, Under Section 2(f), 12(B) of UGC Act 1956, AMC of PvPI,
Cheeryal (V), Keesara (M), Medchal Dist., Telangana State-501301.

NAAC CRITERION-1

Curricular Aspects

1.4 Feedback System

1.4.2. Feedback processes of the institution may be classified as follows

S.No	File No	File Description
2.	1.4.2 (2)	Student Feedback Analysis



Geethanjali College of Pharmacy Accredited by NAAC A+ Grade, NBA (B.Pharmacy) Approved by AICTE, PCI New Delhi, Permanently Affiliated to JNTUH, HI/BI of MSME, ISO 9001:2015 Certified, Recognized by DSIR-SIRO, Under Section 2(f), 12(B) of UGC Act 1956, AMC of PvPI, Cheeryal (V), Keesara (M), Medchal Dist., Telangana State- 501301.

Combined Feedback Analysis

Academic Year: 2023-24

This report consists of following activities:

Title: 20Z EXIT SURVEY (Attended By: IV/II-SECTION-A,IV/II-SECTION-B)

Total number of response(s): 74

Question	Pharmacy Knowledge				
Answer	Value	No. of response(s)	Response value	Response %	
Excellent	4	35	140	47.30	
Good	3	37	111	50.00	
Average	2	2	4	2.70	
Poor	1	0	0	0.00	
Performance				86.15	
Final Attainment				2.58	

Question	Plannin	g abilities.		
Answer	Value	No. of response(s)	Response value	Response %
Excellent	4	22	88	29.73
Good	3	51	153	68.92
Average	2	1	2	1.35
Poor	1	0	0	0.00
Performance				82.09
Cinal Attainment				0.40

Question	Problem analysis.				
Answer	Value	No. of response(s)	Response value	Response %	
Excellent	4	19	76	25.68	
Good	3	52	156	70.27	
Average	2	3	6	4.05	
Poor	1	0	0	0.00	
Performance				80.41	
Final Attainment				2.41	

Question	Modern tool usage.				
Answer	Value	No. of response(s)	Response value	Response %	
Excellent	4	23	92	31.08	
Good	3	45	135	60.81	
Average	2	6	12	8.11	
Poor	1	0	0	0.00	
Performance				80.74	
Final Attainment				2.42	

Question	Leadership skills.		
Answer	Value No. of response(s)	Response value	Response %
Excellent	4. 26 137	104	35.14
Good	3 44	132	59.46
Average	2 4	8	5.41
Poor	1 0	0	0.00
Performance	3/ 3/4/ / / 12	1	82.43
Final Attainment	1 8	11	2 47











rowful of

vmedulife Account

Question	Profess	ional Identity.			
Answer	Value	No. of response(s)	Response value	Response %	
Excellent	4	34	136	45.95	
Good	3	38	114	51.35	
Average	2	2	4	2.70	
Poor	1	0	0	0.00	
Performance				85.81	
Final Attainment				2.57	



Question	Pharma	ceutical Ethics.		
Answer	Value	No. of response(s)	Response value	Response %
Excellent	4	28	112	37.84
Good	3	44	132	59.46
Average	2	1	2	1.35
Poor	1	1	1	1.35
Performance				83.45
Final Attainment				2.50

-	

Question	Commu	nication.		
Answer	Value	No. of response(s)	Response value	Response %
Excellent	4	32	128	43.24
Good	3	40	120	54.05
Average	2	2	4	2.70
Poor	1	0	0	0.00
Performance				85.14
Final Attainment				2.55



Question	The Pharmacist and Society.				
Answer	Value	No. of response(s)	Response value	Response %	
Excellent	4	30	120	40.54	
Good	3	40	120	54.05	
Average	2	3	6	4.05	
Poor	1	1	1	1.35	
Performance				83.45	
Final Attainment				2.50	



Question	Environment and Sustainability.			
Answer	Value	No. of response(s)	Response value	Response %
Excellent	4	33	132	44.59
Good	3	40	120	54.05
Average	2	1	2	1.35
Poor	1	0	0	0.00
Performance				85.81
Final Attainment				2.57

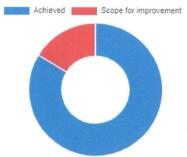


Question	Life-long learning.						
Answer	Value	No. of response(s)	Response value	Response %			
Excellent	4	33	132	44.59			
Good	3	38	114	51.35			
Average	2	2	4	2.70			
Poor	1	1	1	1.35			
Performance				84.80			
Final Attainment				2.54			





Questionwise Attainment		
Activity Number	Attainment	
1	2.58	
2	2.46	
3	2.41	
4	2.42	
5	2.47	
6	2.57	
7	2.50	
8	2.55	
9	2.50	
10	2.57	
11	2.54	



Achieved 83.66 | Scope for improvement 16.34



Geethanjali College of Pharmacy Approved by AICTE, PCI New Delhi, Permanently Affiliated to JNTUH,

Approved by AICTE, PCI New Delhi, Permanently Affiliated to JNTUH,
Accredited by NAAC A+ & B. Pharmacy Accredited by NBA
Recognized Under UGC Section 2F & 12B of UGC Act, 1956, by DSIR-SIRO & HI/BI of MSME,
Certified by ISO 9001:2015
Cheeryal (V), Keesara (M), Medchal-Malkajgiri Dist., Telangana State- 501301

FEEDBACK ANALYSIS ON EXIT SURVEY (PHARM.D) FEEDBACK FORM

ACADEMIC YEAR: 2023-2024

TOTAL NO OF STUDENTS: 20

SUMMARY

1. PHARMACY KNOWLEDGE

			PO1
EXCELLENT	18	90%	■ EXCELLENT ■ GOOD ■ AVERAGE ■ POOR
			10%
GOOD	2	10%	
POOR	0	0%	
VERY POOR	0	0%	90%



2. PLANNING ABILITIES

			PO2
EXCELLENT	13	65%	■ EXCELLENT ■ GOOD ■ AVERAGE ■ POOR
GOOD	4	20%	15%
POOR	3	15%	20%
VERY POOR	0	0%	GJA

3. PROBLEM ANALYSIS

	11		PO3
EXCELLENT	12	60	■ EXCELLENT ■ GOOD ■ AVERAGE ■ POOR
GOOD	6	30	10%
POOR	2	10	30%
VERY POOR	0	0%	60%





4. MODERN TOOL USAGE

			PO4
EXCELLENT	13	65%	■ EXCELLENT ■ GOOD ■ AVERAGE ■ POOR
GOOD	6	30%	30%
POOR	1	5%	
VERY POOR	0	0%	65%

5. LEADERSHIP SKILLS

		3-7-1	PO5
EXCELLENT	12	60	■ EXCELLENT ■ GOOD ■ AVERAGE ■ POOR
GOOD	7	35%	35%
POOR	1	5%	60%
VERY POOR	0	0%	



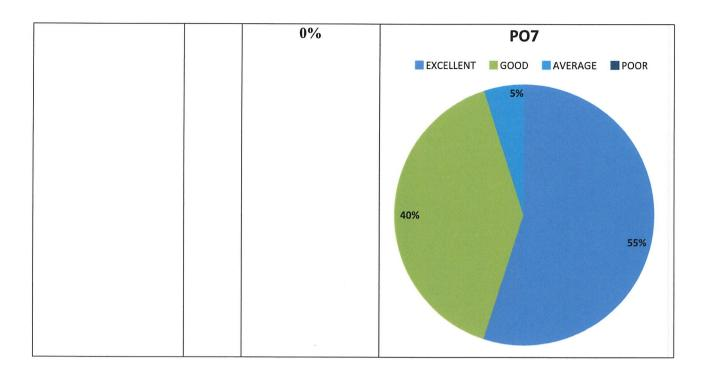
6. PROFESSIONAL IDENTITY

			PO6
EXCELLENT	15	75%	■ EXCELLENT ■ GOOD ■ AVERAGE ■ POOR
GOOD	5	25%	25%
POOR	0	0%	
VERY POOR	0	0%	75%

7. PHARMACEUTICAL ETHICS

EXCELLENT	11	55%	
GOOD	8	40%	
POOR	1	5%	
VERY POOR	0		





8. COMMUNICATION

	T		PO8
EXCELLENT	15	75%	■ EXCELLENT ■ GOOD ■ AVERAGE ■ POOR 5%
GOOD	4	20%	20%
POOR	1	5%	
VERY POOR	0	0%	75%

9. THE PHARMACY AND SOCIETY

- 10		-	DYALES	N. B.	1	 		
11	998	01	Phi	10		17		
40		-			CY			



EXCELLENT		85%	PO9
			■ EXCELLENT ■ GOOD ■ AVERAGE ■ POOR
			15%
GOOD	3	15%	
POOR	0	0%	
VERY POOR	0	0%	85%

10. ENVIRONMENT AND SUSTAINABILITY

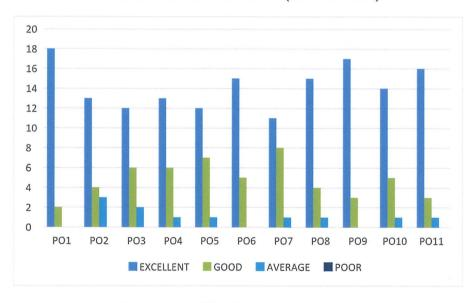
			PO10
EXCELLENT	14	70%	■ EXCELLENT ■ GOOD ■ AVERAGE ■ POOR
GOOD	5	25%	25%
POOR	1	5%	
VERY POOR	0	0%	70%



11. LIFE LONG LEARNING

			PO11
EXCELLENT	16	80%	EXCELLENT GOOD AVERAGE POOR
			5%
GOOD	3	15%	15%
POOR	1	5%	
VERY POOR	0	0%	80%

STUDENT ALUMNI SURVEY (A.Y 2023-2024)



Percentage of Students vs Parameters



PRINCIPAL

Geethanjali College of Pharman
Cheeryal (V), Keesara (N)
Medchal Dist

Geethanjali College of Pharmacy Approved by AICTE, PCI New Delhi, Permanently Affiliated to JNTUH,

Approved by AICTE, PCI New Delhi, Permanently Affiliated to JNTUH,
Accredited by NAAC A+ & B. Pharmacy Accredited by NBA
Recognized Under UGC Section 2F & 12B of UGC Act, 1956, by DSIR-SIRO & HI/BI of MSME,
Certified by ISO 9001:2015
Cheeryal (V), Keesara (M), Medchal-Malkajgiri Dist., Telangana State- 501301

FEEDBACK ANALYSIS ON EXIT SURVEY(M-PHARM) FEEDBACK FORM

ACADEMIC YEAR: 2023-2024

TOTAL NO OF STUDENTS: 26

SUMMARY

1. PHARMACY KNOWLEDGE

			PO1
EXCELLENT	18	75%	EXCELLENT GOOD AVG POOR
9005			4%
GOOD	5	21%	21%
POOR	1	4%	
	1		
VERY POOR	0	0%	75%



2. PLANNING ABILITIES

			PO2
EXCELLENT	23	66%	■ EXCELLENT ■ GOOD ■ AVERAGE ■ POOR
GOOD	6	17%	17%
POOR	6	17%	17%
VERY POOR	0	0%	66%

3. PROBLEM ANALYSIS

EXCELLENT	15	63%	■ EXCELLENT ■ GOOD ■ AVG ■ POOR
			8%
GOOD	7	2007	
	/	29%	29%
POOR	2	8%	
		270	63%
VERY POOR	0	0%	



4. MODERN TOOL USAGE

			PO4
EXCELLENT	16	67%	■ EXCELLENT ■ GOOD ■ AVG ■ POOR
			8%
GOOD			
	6	25%	25%
POOR			
10011	2	8%	
			67%
VERY POOR			
	0	0%	

5. LEADERSHIP SKILLS

			PO5
EXCELLENT	15	63%	■ EXCELLENT ■ GOOD ■ AVG ■ POOR
			13%
GOOD		250/	
	6	25%	
POOR			25%
	3	13%	63%
VERY POOR			
	0	0%	



6. PROFESSIONAL IDENTITY

			PO6
EXCELLENT	17	71%	EXCELLENT GOOD AVG POOR
			4%
GOOD	6	25%	21%
	0	2370	
POOR	1	4%	
VERY POOR			75%
VERT FOOR	0	0%	13%

7. PHARMACEUTICAL ETHICS

			PO7
EXCELLENT	16	67%	■ EXCELLENT ■ GOOD ■ AVG ■ POOR
			17%
GOOD	4	17%	
POOR			17%
	4	17%	
VEDV BOOD			67%
VERY POOR			
	0	0%	



8. COMMUNICATION

			PO8
EXCELLENT	18	75%	■EXCELLENT ■ GOOD ■ AVG ■ POOR
			13%
GOOD			
	3	13%	13%
POOR			
FOOR	,	120/	
	3	13%	
VERY POOR			75%
11 2 11	0	0%	

9. THE PHARMACY AND SOCIETY

			PO9
EXCELLENT	18	75%	■ EXCELLENT ■ GOOD ■ AVG ■ POOR
GOOD	5	21%	21%
POOR	1	4%	
VERY POOR	0	0%	75%



10. ENVIRONMENT AND SUSTAINABILITY

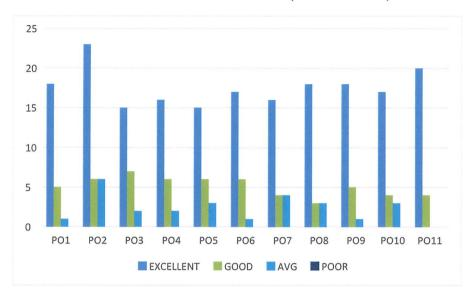
			PO10
EXCELLENT	17	71%	■ EXCELLENT ■ GOOD ■ AVG ■ POOR
			4%
GOOD			21%
	4	17%	
POOR			
	3	13%	
VERY POOR			75%
	0	0%	

11. LIFE LONG LEARNING

			PO11
EXCELLENT	20	83%	EXCELLENT GOOD AVG POOR
GOOD			4%
			21%
	4	17%	
POOR			A CONTRACTOR OF THE CONTRACTOR
	0	0%	
WEDW DOOD			750
VERY POOR	0	0%	75%



STUDENT ALUMNI SURVEY (A.Y 2023-2024)



Percentage of Students vs Parameters

